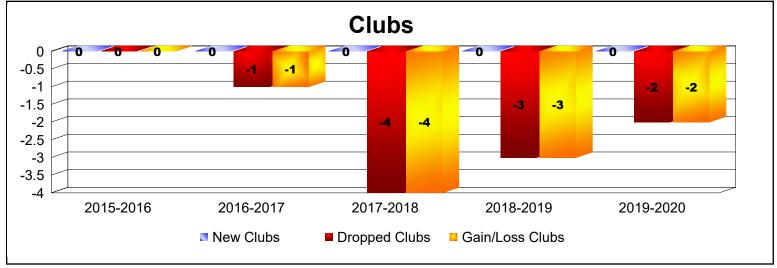
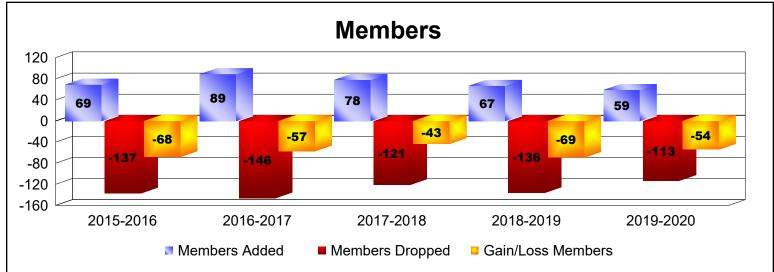
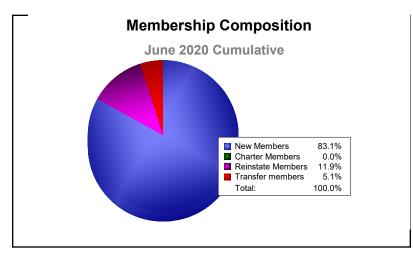
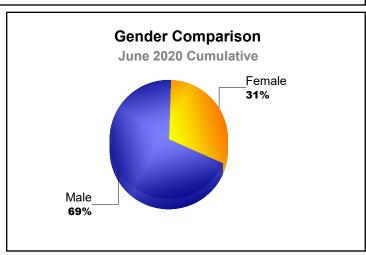
District 11 C1 As of June 2020 Cumulative

Year	New Clubs	Dropped Clubs	Gain/ Loss Clubs	New Members	Charter Members	Reinstate Members	Transfer Members	Total Member Added	Total Members Dropped	Gain/ Loss Members
2015-2016	0	0	0	58	1	4	6	69	-137	-68
2016-2017	0	-1	-1	80	3	4	2	89	-146	-57
2017-2018	0	-4	-4	73	1	1	3	78	-121	-43
2018-2019	0	-3	-3	57	1	3	6	67	-136	-69
2019-2020	0	-2	-2	49	0	7	3	59	-113	-54
Average	0	-2	-2	63	1	4	4	72	-131	-58









MBR0065 Page 1 of 1 7/7/2020 3:49:03AM